## Big Ideas Math: Algebra 1

# Parent Newsletter

### **Standards**

Common Core: 8.F.1, 8.F.3, 8.F.4, F.IF.1, F.IF.2, F.IF.3, F.IF.5, F.IF.7b, F.BF.1a, F.BF.2, F.BF.3, F.LE.1b, F.LE.2

### <u>Game</u>

How Are We Related?

This is available online in the *Game Closet* at www.bigideasmath.com

### **Essential Questions**

- How can you find the domain and range of a function?
- How can you decide whether the domain of a function is discrete or continuous?
- How can you use a linear function to describe a linear pattern?
- How can you use function notation to represent a function?
- How can you recognize when a pattern in real life is linear or nonlinear?
- How are arithmetic sequences used to describe patterns?

### Reference Tools

A **Comparison Chart** can be used to compare two different topics. Comparison Charts are particularly useful with topics that are related but have distinct differences.

Definition	Converse the set of all possible input values	Range the set of all possible entput values
Distant pairs Exemple: (-4, 0), (-3, 1). (-2, 2), (-1, 3)	-4,-3,-2,-1	0,15,5
Table Example:	-10.2.3	0.54.0
Graph Example:	-0, -1 2, 5	-4.1.2

### Students will...

Find the domain and range of functions from graphs or tables.

Determine whether relations are functions.

Use the vertical line test to determine whether a graph represents a function.

Graph discrete and continuous data.

Determine whether functions have a discrete or continuous domain.

Write linear functions from graphs or tables.

Solve linear functions.

### What's the Point?

The Chapter 5: Phases of the Moon STEM Video is available online at www.bigideasmath.com.

### **Chapter 5: Linear Functions**

Graph piecewise, step, and absolute value functions.

Identify linear and nonlinear functions from tables or graphs.

Evaluate, solve, and graph functions when written in function notation.

Compare graphs of linear functions.

Extend and graph arithmetic sequences.

Write equations for arithmetic sequences.

Solve real-life problems.

### Quick Review

- A relation is not a function if one unique input yields more than one output.
- A graph represents a function when no vertical line passes through more than one point on the graph.
- A graph has a continuous domain if the points on the graph are connected.
- A graph has a discrete domain if the points on the graph are separated.
- Function notation f(x) is another name for y. The language and notation are different, but the process for finding outputs is the same.
- Nonlinear functions do not have constant rates of change. Their graphs are not a line.
- In an arithmetic sequence, each term is found by adding the common difference to the previous term.



# Key Ideas

### **Functions**

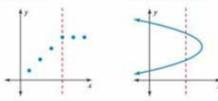
A function is a relationship that pairs each input with exactly one output.



### Vertical Line Test

A graph represents a function when no vertical line passes through more than one point on the graph.

Function Not a function



### **Discrete and Continuous Domains**

• A discrete domain is a set of input values that consists of only certain numbers in an interval.

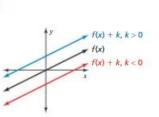
-1 0 1 2 3 4 5 6

A continuous domain is a set of input values that consists of all numbers in an interval.



### Vertical Translations

The graph of f(x) + k is a vertical translation of the graph of f(x), where  $k \neq 0$ .



The variable that represents input values of a function is the *independent variable*.

The variable that represents output values of a function is the *dependent variable*.

A *relation* pairs inputs with outputs.

A *discrete domain* is a set of input values that consists of only certain numbers in an interval.

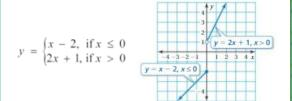
A *continuous domain* is a set of input values that consists of all numbers in an interval.

A *linear function* is a function whose graph is a nonvertical line.

*Function notation* is a way to name a function using the f(x) instead of *y*.

### **Piecewise Function**

A piecewise function is a function defined by two or more equations. Each "piece" of the function applies to a different part of its domain.



### **Absolute Value Function**

An absolute value function has a V-shaped graph that opens up or down.

### Arithmetic Sequence

In an arithmetic sequence, the difference between consecutive terms is the same. This difference is called the common difference. Each term is found by adding the common difference to the previous term.

### **Equation for an Arithmetic Sequence**

Let  $a_n$  be the *n*th term of an arithmetic sequence with first term  $a_1$  and common difference *d*. The *n*th term is given by  $a_n = a_1 + (n - 1)d$ .

### <u>Key Terms</u>

A *function* is a relationship that pairs each input with exactly one output.

The *domain* is the set of all possible input values.

The *range* is the set of all possible output values.

An *absolute value function* is a function that has a V-shaped graph that opens up or down.

A *piecewise function* is a function defined by two or more equations.

A *nonlinear function* is a function that does not have a constant rate of change.

A *sequence* is an ordered list of numbers. Each number in a sequence is called a *term*.

In an *arithmetic sequence*, the difference between consecutive terms is the same. This difference is called the *common difference*.